

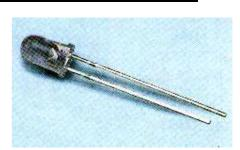
### **Technical Data Sheet**

### **Light Emitting Diode (5 mm Round LED,T-1 3/4)**

## **333/A2C1-ASWB**

#### **Features**

- Popular T-1 3/4 diameter package.
- Choice of various viewing angles.
- Available on tape and reel.
- Reliable and robust.
- ESD-withstand voltage: up to 4KV.
- The product itself will remain within RoHS compliant version.



#### **Descriptions**

- The series is specially designed for applications requiring higher brightness.
- The LED lamps are available with different colors, intensities, epoxy colors, etc.

#### **Applications**

- Status indicators.
- Commercial use.
- Advertising Signs.
- Back lighting.

#### **Device Selection Guide**

Chip		Lens Color	
Material Emitted Color			
AlGaInP	Reddish Orange	Water Clear	

Everlight Electronics Co., Ltd. http\\:www.everlight.com Rev 1 Page: 1 of 7

Device Number: DLE-033-B69 Prepared date: 12-04-2006 Prepared by: Flourix Chen

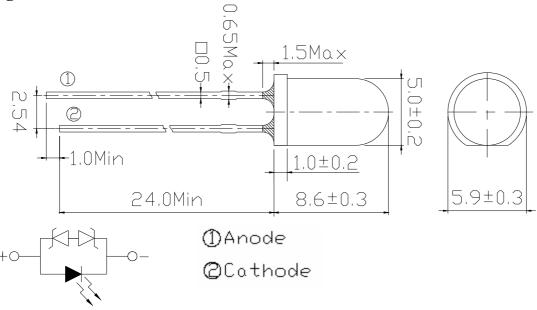


### **Technical Data Sheet**

# Light Emitting Diode (5 mm Round LED,T-1 3/4)

## 333/A2C1-ASWB

### **Package Dimensions**



#### **Notes:**

- All dimensions are in millimeters, tolerance is 0.25mm except being specified.
- Lead spacing is measured where the lead emerges from the package.
- Protruded resin under flange is 1.5mm Max LED.

#### Absolute Maximum Ratings (Ta=25℃)

Parameter	Symbol	Rating	Units
Forward Current	$I_{\mathrm{F}}$	50	mA
Pulse Forward Current*1	$I_{FP}$	100	mA
Operating Temperature	$T_{opr}$	-40 ~ +85	$^{\circ}\!\mathbb{C}$
Storage Temperature	$T_{stg}$	-40 ~ +100	$^{\circ}\!\mathbb{C}$
Electrostatic Discharge	ESD	4K	V
Soldering Temperature*2	$T_{sol}$	260±5	$^{\circ}\!\mathbb{C}$
Power Dissipation	$P_d$	120	mW
Zener Reverse Current	Iz	100	mA
Reverse Voltage	$V_R$	5	V

**Notes:** \*1: $I_{FP}$  Conditions--Pulse Width  $\leq$  10msec and Duty  $\leq$  1/10.

\*2:Soldering time ≤ 5 seconds.

Everlight Electronics Co., Ltd. http\\:www.everlight.com Rev 1 Page: 2 of 7



### **Technical Data Sheet**

# **Light Emitting Diode (5 mm Round LED,T-1 3/4)**

# **333/A2C1-ASWB**

### **Electro-Optical Characteristics (Ta=25℃)**

Parameter	Symbol	Condition	Min.	Тур.	Max.	Units
Forward Voltage	$V_{\mathrm{F}}$	I <sub>F</sub> =20mA	1.8		2.6	V
Zener Reverse Voltage	Vz	I <sub>Z</sub> =5mA	5.2			V
Reverse Current	$I_R$	V <sub>R</sub> =5V			10	μΑ
Luminous Intensity	$I_{V}$	I <sub>F</sub> =20mA	5650		18000	mcd
Viewing Angle	2 θ 1/2	I <sub>F</sub> =20mA		15		deg
Peak Wavelength	λр	I <sub>F</sub> =20mA		621		nm
Dominant Wavelength	λd	I <sub>F</sub> =20mA		615		nm
Spectrum Radiation Bandwidth	Δλ	I <sub>F</sub> =20mA		18		nm

#### **Rank Combination (I<sub>F</sub>=20mA)**

Rank	S	Т	U	V	W
Luminous Intensity	5650~7150	7150~9000	9000~11250	11250~14250	14250~18000

<sup>\*</sup>Measurement Uncertainty of Luminous Intensity: ±15%

Unit:mcd

Rank	1	2	3	4
Forward Voltage	1.8~2.0	2.0~2.2	2.2~2.4	2.4~2.6

<sup>\*</sup>Measurement Uncertainty of Forward Voltage: ±0.1V

Unit:V

Rank	Rank 6		8	
Dominant Wavelength	610~613.5	613.5~617.0	617.0~620	

<sup>\*</sup>Measurement Uncertainty of Dominant Wavelength ±1.0nm

Unit:nm

Everlight Electronics Co., Ltd. http\\:www.everlight.com Rev 1 Page: 3 of 7

<sup>\*</sup>The quantity ratio of the ranks is decided by EVERLIGHT.

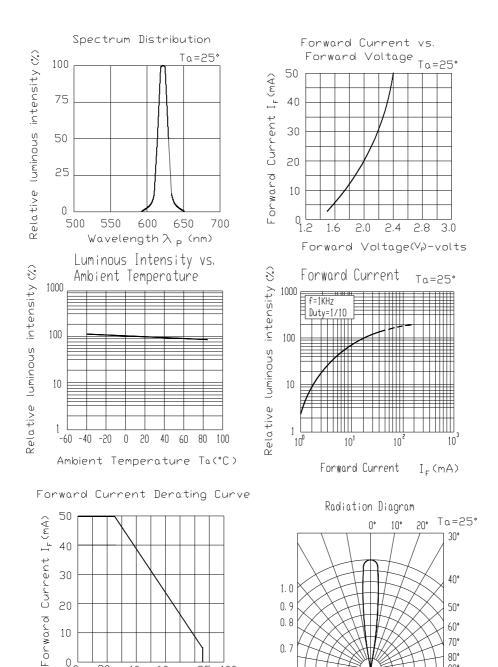


### **Technical Data Sheet**

# **Light Emitting Diode (5 mm Round LED,T-1 3/4)**

## **333/A2C1-ASWB**

### **Typical Electro-Optical Characteristics Curves**



Everlight Electronics Co., Ltd. http\\:www.everlight.com Rev 1 Page: 4 of 7

Device Number: DLE-033-B69 Prepared date: 12-04-2006 Prepared by: Flourix Chen

Ambient Temperature Ta(°C)



### **Technical Data Sheet**

## **Light Emitting Diode (5 mm Round LED,T-1 3/4)**

# **333/A2C1-ASWB**

### **Label Form Specification**



CPN: Customer's Production Number

P/N: Production Number QTY: Packing Quantity

CAT: Ranks of Luminous Intensity and Forward

Voltage

HUE: Ranks of Dominant Wavelength

**REF:** Reference

LOT No: Lot Number

MADE IN TAIWAN: Production Place

Everlight Electronics Co., Ltd. http\\:www.everlight.com Rev 1 Page: 5 of 7

Device Number: DLE-033-B69 Prepared date: 12-04-2006 Prepared by: Flourix Chen

www.DataSheet4U.com



#### **Technical Data Sheet**

## **Light Emitting Diode (5 mm Round LED, T-1 3/4)**

### 333/A2C1-ASWB

#### **Notes**

- 1. Above specification may be changed without notice. EVERLIGHT will reserve authority on material change for above specification.
- 2. When using this product, please observe the absolute maximum ratings and the instructions for using outlined in these specification sheets. EVERLIGHT assumes no responsibility for any damage resulting from use of the product which does not comply with the absolute maximum ratings and the instructions included in these specification sheets.
- 3. These specification sheets include materials protected under copyright of EVERLIGHT corporation. Please don't reproduce or cause anyone to reproduce them without EVERLIGHT's consent.
- 4. Below the zener reference voltage Vz, all the current flows through LED and as the voltage rises to Vz, the zener diode "breakdown." If the voltage tries to rise above Vz current flows through the zener branch to keep the voltage at exactly Vz.
- 5. When the LED is connected using serial circuit, if either piece of LED is no light up but current can't flow through causing others to light down. In new design, the LED is parallel with zener diode. if either piece of LED is no light up but current can flow through causing others to light up.

Current

Everlight Electronics Co., Ltd. http\\:www.everlight.com Rev 1 Page: 6 of 7



## **Technical Data Sheet**

### **Light Emitting Diode (5 mm Round LED,T-1 3/4)**

### 333/A2C1-ASWB

#### 6. Soldering Condition

Careful attention should be paid during soldering. When soldering, leave more then 3mm from solder joint to case, and soldering beyond the base of the tie bar is recommended.

Avoiding applying any stress to the lead frame while the LEDs are at high temperature particularly when soldering.

Recommended soldering conditions:

Hand Soldering		DIP Soldering		
Temp. at tip of iron	400°C Max. (30W Max.)	Preheat temp.	100°C Max. (60 sec Max.)	
Soldering time	3 sec Max.	Bath temp.	265 Max.	
Distance	3mm Min.(From solder joint to case)	Bath time.	5 sec Max.	
		Distance	3mm Min.	

EVERLIGHT ELECTRONICS CO., LTD.

Office: No 25, Lane 76, Sec 3, Chung Yang Rd, Tucheng, Taipei 236, Taiwan, R.O.C Tel: 886-2-2267-2000, 2267-9936 Fax: 886-2267-6244, 2267-6189, 2267-6306 http:\\www.everlight.com

Everlight Electronics Co., Ltd. http\\:www.everlight.com Rev 1 Page: 7 of 7